



HON .

to

KAR



#### JUNE 21/25 2023



of the Champions

#### OK.N – OK.N Junior Race Director Events' Notes

The way

www.wsk.it










#### WSK OPEN SERIES rd 4







Lenght m.1550 – Pole Position : Right



6



# **RIGHT SIDE**

- +9







#### Chairman of the Panel

Mr. Oronzo Di Bari

Technical Delegate

Mr. Giuseppe Nunziante Mr. Mario Pacella

Race Director

Mr. Marco Carlino



**RACE DISTANCE OK.N – OK.N Junior** 

11 Laps Heats Prefinal 13 Laps Final

13 Laps





## You must use <u>YOUR</u> Transponder during <u>each session</u>!! (Practice, Warm up, Heats and Races)



## **QUALIFYING PRACTICE SESSIONS**

In accordance to the timing, 1 Qualifying Practice session is scheduled. (06 MINUTES)

If a Driver stops in the Repairs Area or in the Servicing Park, it will be <u>final</u>. He/she shall not be allowed to start again.




#### FREE PRACTICES -TIME QUALIFYNG

The Kace Director retains the right to suspend or stop any session - including with the use of the Red Flag - if one or more drivers are deemed to conduct themselves in an incorrect or dangerous manner which may also affect other drivers on the circuit.



• If a Driver starts from the Assembly Area after the intervention of a Mechanic, he will take the start from the back of the formation , irrispective of the number of the Formation Laps .

## **FORMATION LAP**



#### No overtake from the Red Line to the Starting Area



## **FORMATION LAP**

-Slow down and costant speed -It's forbidden to overtake the poleman



#### **STARTING PROCEDURE - FORMATION LAP**



No zigzag driving behavior for warm up of tyres
ESPECIALLY from the RED LINE to the Starting Area



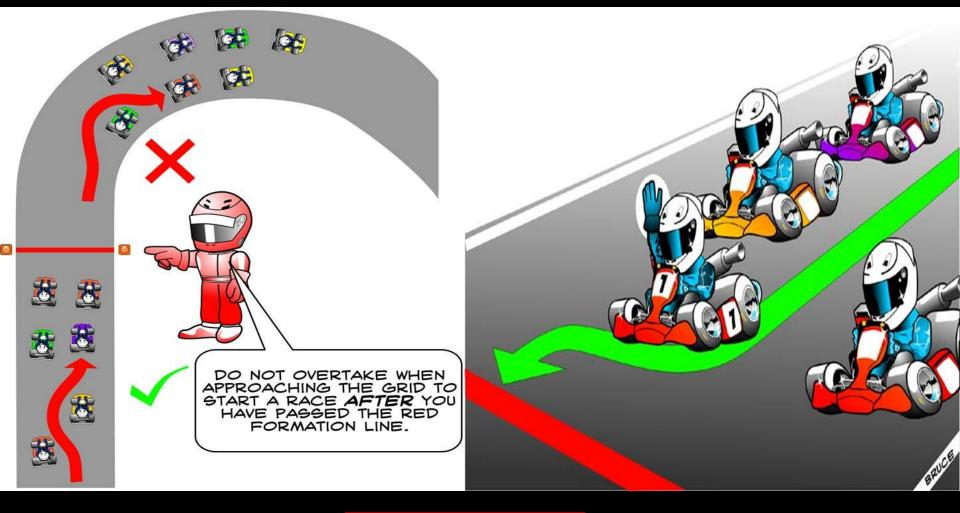






No overtake from the Red Line to the Starting Area







DESIG










# SLOW SPEED!!!











## Lights OFF = RACE ON

# **START-LIGHTS**












# Additional Formation Lap







#### **Time penalty-Starting procedure**

For driving out of the start corridor before the lights have been switched off

- Penalty of 3 seconds for partly crossing the corridor
- Penalty of 10 seconds for completely fetting out of the corridor



# **REPAIR AREA**





# **REPAIR AREA OUT**



# SLOW SPEEDI Look in the Right Side

# **NEUTRALISATION** DURING A HEAT / RACE



SLOW

#### NEUTRALISATION DURING A HEAT / RACE






#### ONE SINGLE LINE BEHIND THE LEADER SLOW SPEED NO OVERTAKE



#### YELLOW FLAG IMMOBILE – NO OVERTAKE 1 LAP TO RESTART

**GREEN FLAG** OVERTAKE AFTER CROSS THE FINISH LINE









# h) Each lap completed during the neutralisation will be counted as a racing lap.

i) If the race finishes during the neutralisation, the karts will take the chequered flag as usual, without being allowed to overtake.




# FLAGS & INFORMATION



#### Digital Boards and flags track side: same value.



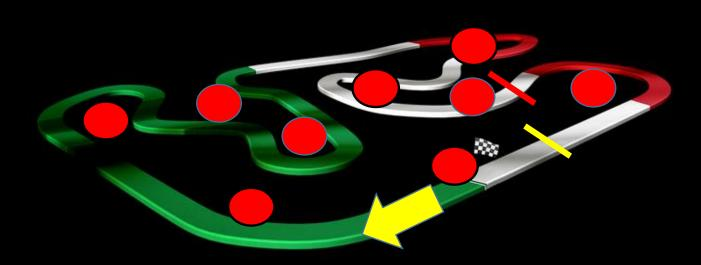








## **RED FLAG**




#### Slow down and wait the indications from Race Direction

#### **FRONT FAIRING**



#### FRONT FAIRING Out of position



#### **FRONT FAIRING**

The black flag with an orange disc will not be shown to a driver if his front fairing is no longer in the correct position.

If the judge of fact reports that the front fairing on one or more karts was no longer in the correct position when the "black and white chequered flag" was waved and the kart(s) concerned crossed the finish line, a time penalty of <u>05 seconds</u> will be imposed on the driver(s) concerned. <u>This time penalty is not susceptible to appeal.</u>





#### NO PRIVATE ON BOARD CAMERA

# WWW.racingsteps.com

#### On kart and on the helmet is forbidden




# **UNDER INVESTIGATION**

- If the driver don't respect the Sporting Regulation
- If the driver have caused a collision
- If the driver don't respect flag signalling

The Race Control show the panel **UNDER INVESTIGATION** 




# • DURING PREFINAL & FINAL





SHOWS ONLY ONCE AND THE DRIVER MUST TO THE REPAIR IMMEDIATELY !







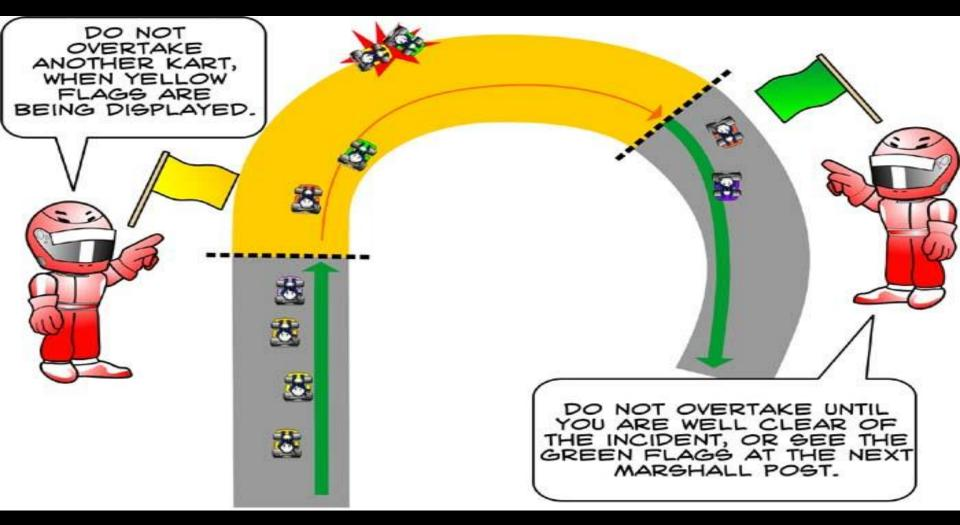
## YELLOW FLAG

# It is forbidden to overtake in this area









### **FRONT FAIRING**

The black flag with an orange disc will not be shown to a driver if his front fairing is no longer in the correct position.

If the judge of fact reports that the front fairing on one or more karts was no longer in the correct position when the "black and white chequered flag" was waved and the kart(s) concerned crossed the finish line, a time penalty of <u>05 seconds</u> will be imposed on the driver(s) concerned. <u>This time penalty is not susceptible to appeal.</u>






#### NO PRIVATE ON BOARD CAMERA

# WW.racingsteps.com

## On kart and on the helmet is forbidden




# DURING PREFINAL & FINAL





SHOWS ONLY ONCE AND THE DRIVER MUST TO THE REPAIR IMMEDIATELY !



133



• In the case of a "WET RACE", the choice of tyres will be left to the appreciation of the Drivers; The Race Director reserving the right to use the Black Flag if the deems that a Driver's kart is fitted with the wrong set of tyres and that the Driver is too slow and dangerous for other Drivers. The use of "SLICK" tyres is therefore mandatory in any other case.



- The starting up, running in, warming up or testing of kart engines in the Paddock as well as in the Reserved Areas is strictly prohibited. Offenders will be penalised.
- IN CASE OF WET RACE THE CHOICE OF TIRES IS UP TO THE DRIVER; THERE IS NO OBLIGATION WET TIRES.
- ESPECIALLY IN CASE OF WET RACE, PRE-GRID CLOSES STRICTLY 5 MINUTES BEFORE THE START ,(10 MIN FOR THE FINAL ON GRID)



# Only for the Final, starting grid on track Kart, Driver and Mechanic



# We wish you a very good weekend